

BEHAVIOUR ON TRACK





24 LE MANS

BEHAVIOUR ON TRACK



10 - Hofor-Racina · Pos 4: 14 - Optimum Motorsport · Pos 5: 55 - Massive Motorsport · Pos 6: 17 - IDEC SPORT



BEHAVIOUR ON TRACK





BEHAVIOUR ON TRACK







PARTI-TRACK & PIT LANE





VIRTUAL RED FLAG LINE

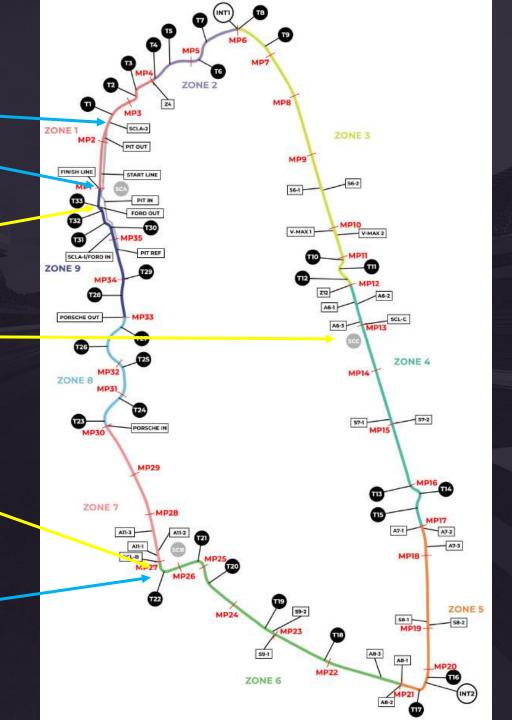
CONTROL LINE RD SIGNALLING

SCA ENTERS / LEAVES THE TRACK

SCC ENTERS / LEAVES THE TRACK

SCB ENTERS / LEAVES THE TRACK

RD SIGNALLING REPEATER MP27



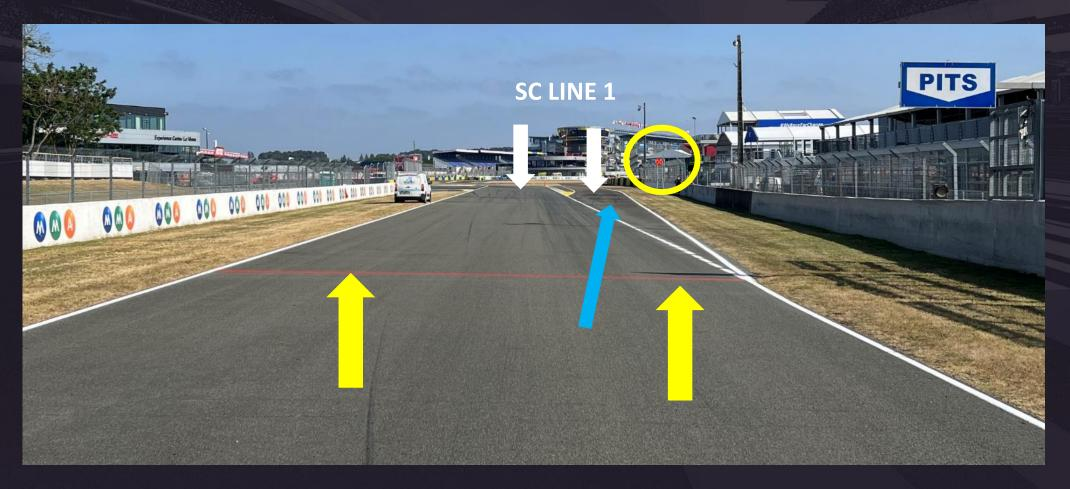


PIT ENTRY ROAD

THE DOTTED LINE ON THE RHS MUST BE RESPECTED AS TRACK LIMITS BY CARS STAYING ON TRACK.


A CAR WILL BE CONSIDERED AS COMMITTED TO THE PIT LANE IF THE CAR HAD CROSSED THE TRANSVERSAL RED LINE BEFORE

THE PIT ENTRY CLOSED SIGNAL IS ACTIVATED.





SAFETY CAR LINE 1







PIT ENTRY LOOP - 60km/h PIT LANE SPEED










SCRUTINEERING AT PIT ENTRY


A TRAFIC LIGHT OR A FLAG WILL INDICATE DRIVERS THEY HAVE TO STOP AT THE TENT ON THE RHS UNDER THE PODIUM






24 LE MANS

PIT LANE AREAS





RFID AT PIT EXIT





PIT EXIT LOOP - END OF THE 60km/h SPEED LIMIT

WHEN RED AT PIT EXIT - PLEASE STOP BEFORE RED LINE





24 LE MANS


START & END OF THE WORKING LIMITS





25 PIT EXIT ROAD

THE DOTTED LINE ON THE RHS MUST BE RESPECTED AS TRACK LIMITS BY CARS STAYING ON TRACK.








SAFETY CAR LINE 2





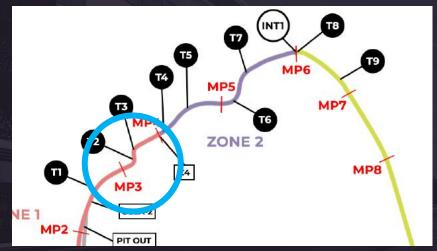


TRACK OPENINGS IN ORANGE

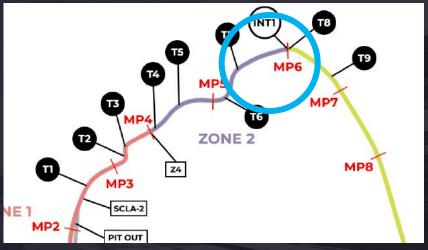




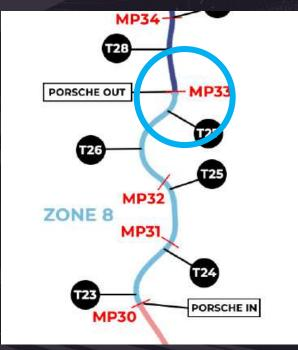
TRACK LIMITS



MP3 - LHS



MP6 - LHS

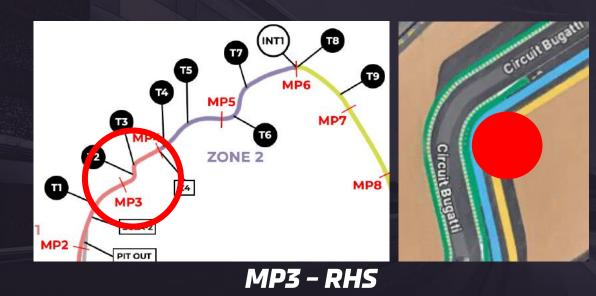


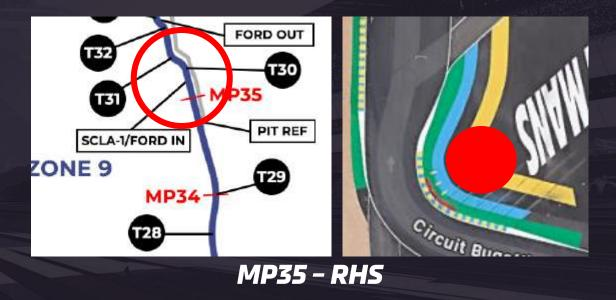
MP33 - RHS





CUTTING THE CHICANES





CUTTING THE CHICANES AT MP3 AND MP35 WILL BE ADDED TO THE TRACK LIMITS COUNT DURING SESSIONS AND DURING THE RACE.




IF YOU GET IN THE GRAVEL BED AT MP20

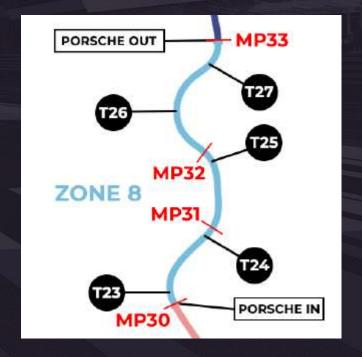


IF YOU ARE RECOVERED FROM THE GRAVEL AT MP 20
USE THE ROUNDABOUT ANTI-CLOCK WISE TO REMOVE THE GRAVEL FROM YOUR CAR
BEFORE REJOINING THE RACING LINE.

RUN OFF – PORSCHE CURVES



IF YOU USE THE RUN OFF AREA WITH THE 4
WHEELS AT THE RHS OF THE BLUE LINE:
YOU MUST STAY AT THE RHS OF THE BLUE
LINE ALL ALONG UNTIL MP33.





RD SIGNALLING - RD SIGNALLING REPEATER





MP27 - ARNAGE





ON BOARD MARSHALLING DISPLAY

GREEN

BLUE

RED



WHITE



YELLOW

DOUBLE YELLOW

NEXT SLOW

SLOW 80 KPH

FCY

BLACK FLAG



SC IN THIS LAP









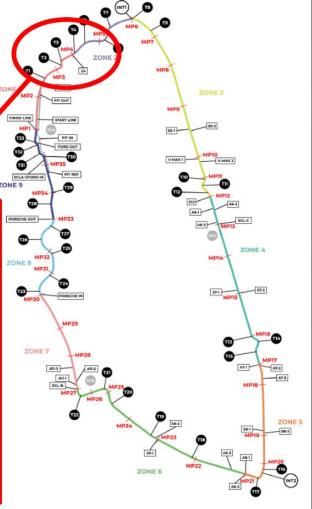
AREA 51



AREA 51 LOCATION

You can reach the Area 51 using a golf cart. Should you require to a lift, please advise on discord. An ACO Official will pick up the dedicated member of your staff in front of Scrutineering Welcome (P5C Zone) with a **motorbike** (a helmet will be provided) to bring this person to the Area 51.







QUESTIONS?







PART 2 - NEUTRALISATIONS





DISCREPANCY BETWEEN INFORMATION













YELLOW FLAGS



SINGLE WAVED YELLOW FLAG - DANGER

- REDUCE YOUR SPEED
- DO NOT OVERTAKE
- BE PREPARED TO CHANGE DIRECTION



DOUBLE WAVED YELLOW FLAG - DANGER

- REDUCE YOUR SPEED <u>SIGNIFICANTLY</u>
- DO NOT OVERTAKE
- BE PREPARED TO CHANGE DIRECTION OR STOP
- MARSHALS MAY BE EXPOSED

THE ONUS OF PROVING THAT A FLAG HAS BEEN RESPECTED RESTS SOLELY WITH THE DRIVER

YELLOW FLAGS MUST BE RESPECTED DURING THE ENTIRE MARSHAL POST

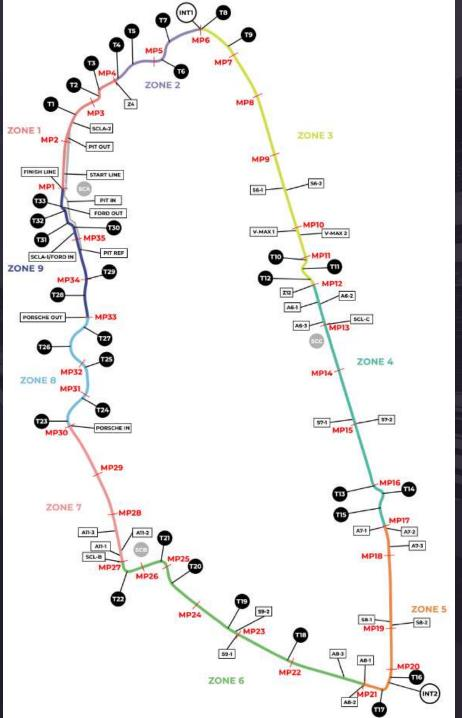




SLOW ZONES

9 SLOW ZONES

NEXT SLOW is at the MARSHAL POST preceding the start of the Slow Zone.



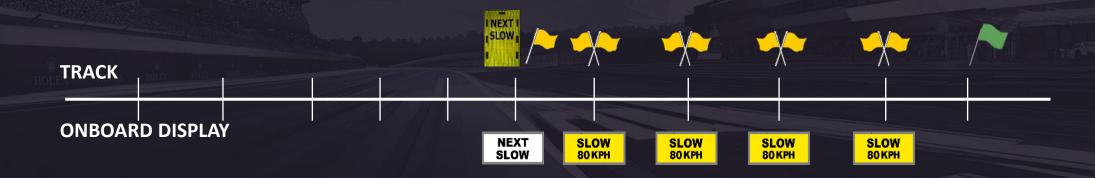


24 LE MANS.

SLOW ZONES BEHAVIOUR

SLOW ZONE 4





OVERTAKING LINE

SPEED LINE

80 km/h





NEXT SLOW

NEXT SLOW



NO OVERTAKING







SLOW ZONE



SLOW 80 KPH



NO OVERTAKING SINGLE FILE









FULL COURSE YELLOW









AT LEAST A 15 SEC COUNTDOWN WILL BE GIVEN



PIT ENTRY CLOSED LIGHT WILL BE AUTOMATICALLY ACTIVATED ONCE FCY IS ANNOUNCED.

CARS ARE ALLOWED TO PIT DURING THE TEST DAY.



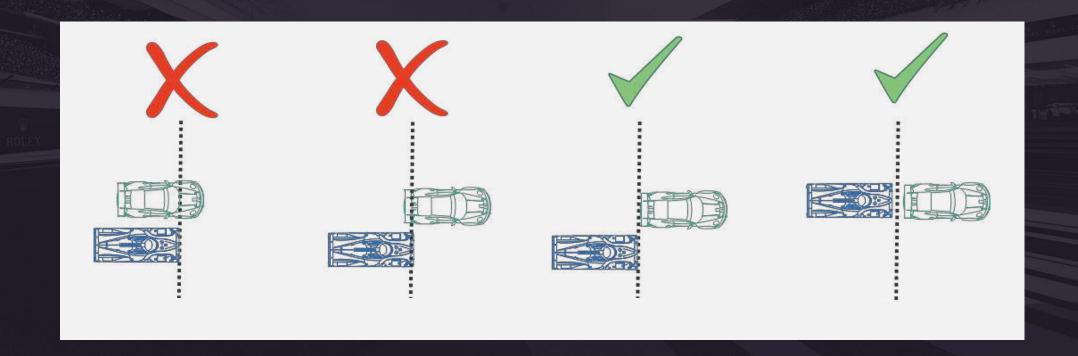
DOUBLE WAVED YELLOW FLAGS IN THE AREA(S) OF THE INTERVENTION(S).

NO WEAVING IN THE AREA(S) OF THE INTERVENTION(S).





FCY - END OF PROCEDURES







PIT ENTRY CLOSED LIGHT







PIT ENTRY CLOSED LIGHT REPEATERS



IN FRONT OF BOX CAR #94



IN FRONT OF BOX CAR #95



IN FRONT OF BOX CAR #50





PIT ENTRY REFERENCE LINE







RED FLAG DURING TEST DAY









THERE WILL BE NO COUNTDOWN PRECEDING A RED FLAG.

ALL CARS TO SLOW DOWN SAFELY TO 80km/h, NO OVERTAKING & RETURN TO PIT LANE.

THE RACE DIRECTOR MAY RELEASE THE 80km/h OBLIGATION TO SPECIFIC CARS. INSTRUCTIONS WILL BE GIVEN BY RADIO.



DOUBLE WAVED YELLOW FLAGS IN THE AREA(S) OF THE INTERVENTION(S).

NO WEAVING IN THE AREA(S) OF THE INTERVENTION(S).



QUESTIONS?







PART 2bis – SAFETY CAR





1. SAFETY CAR DEPLOYED

SAFETY CAR DEPLOYED



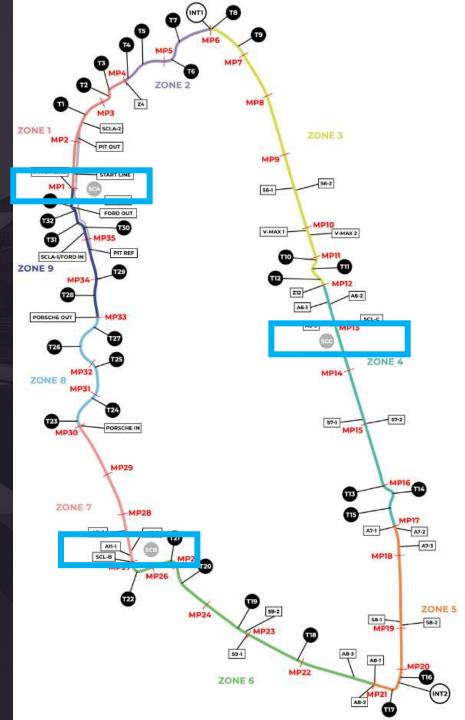




YELLOW FLAG AT EACH MP



- SC BOARDS AT EACH MP
- 3 SAFETY CARS
- NO WEAVING IN THE AREA(S) OF THE INTERVENTION(S)



2. MERGING BEHIND ONE SAFETY CAR

INCIDENT CLEAR - PREPARE FOR MERGING - START MERGING



- SC B & SC C WILL TURN ON THE GREEN LIGHTS
- THE CARS BEHIND SC B & SC C WILL OVERTAKE THEIR SC IN LINE TO REJOIN THE LINE BEHIND SC A







PREPARE FOR PASS AROUND



THE CARS BETWEEN THE SC AND THE LEADER OF THEIR CATEGORY WILL MOVE TO THE RHS.





3. PASS AROUND

START PASS AROUND



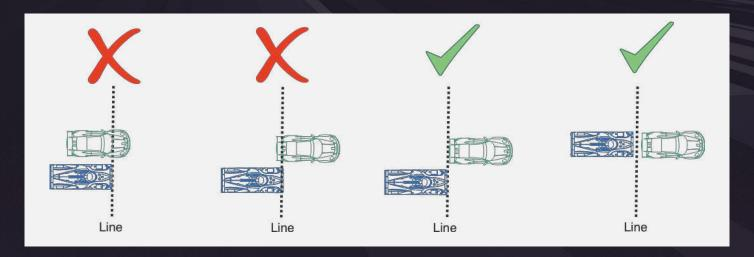
ONCE INSTRUCTED BY THE RACE DIRECTOR, THOSE CARS WILL OVERTAKE THE SC – IN LINE - AND WILL DO THEIR BEST TO REJOIN THE BACK OF THE TAIL.



4. END OF THE PROCEDURE

OVERTAKING IS ALLOWED ONLY ONCE CARS HAVE CROSSED THE CONTROL LINE.







QUESTIONS?







TEAM MANAGERS





INFORMATIONS



TIMETABLE V4



TOP-4 STARTING DRIVERS MEETING: Friday 12:30 – Room 305 – PIT BUILDING TOP 4 HYPERCAR / TOP 4 LMGT3 / TOP 4 LMP2



SUPPLEMENTARY REGULATIONS V2 – WEC Committee Decision #D32



SUPPORT RACES IN THE PIT LANE FOR TEST DAY: LIGIER EUROPEAN SERIES

Eduardo FREITAS

+44 7825 019 023 - efreitas@fia.com





DISCORD POLICY



TEAM MANAGERS ALLOWED TO REPORT ONLY ON INCIDENT THAT DIRECTLY INVOLVE THEIR CAR.



QUESTIONS?





